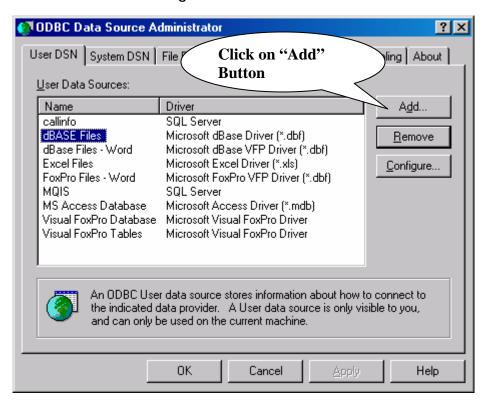
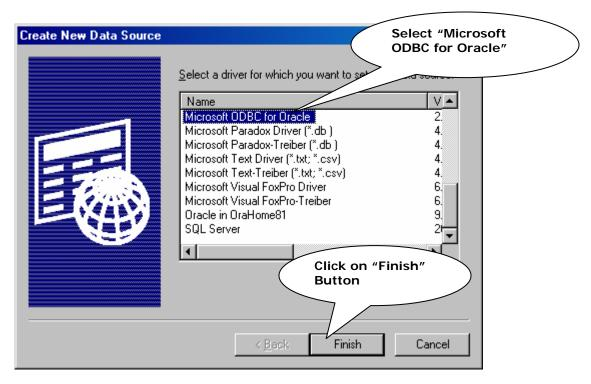
1) For Creating DSN go to Start->Settings->Control Panel->Administrative Tools->Click On Data Sources (ODBC)

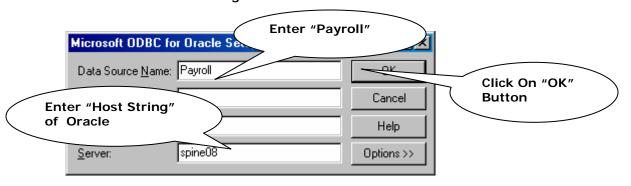
You will Get the following Screen



You will Get the following Screen



You will Get the following Screen



Goto SQLPLUS

Login with System user or DBA

SQL> create user paycompdata identified by OraData;

User created.

SQL> grant resource,connect,imp_full_database to paycompdata;

Grant succeeded.

SQL> create user payc001 identified by OraData;

User created.

SQL> grant resource,connect,imp_full_database to payc001;

Grant succeeded.

Exit from SQL PLUS

Goto Start->Run->Type Imp

Import DMP file to paycompdata user and payc001 user.